Chapter 7 **Teaching from Home: Computer and Communication Network Perspectives**

Jianping Pan

7.1 Introduction

Starting from early 2020, CoViD-19 has fundamentally changed how teaching 6 and learning are done from K-12 schools to colleges and universities around the 7 world [1]. Many education institutions had to move their in-person teaching online 8 without advance notice [2]. Although there are many online conferencing, lecturing, and meeting (CLM) platforms such as Blackboard Collaborate Ultra, WebEx, Zoom, 10 etc., this sudden and massive move still created a lot of new challenges for teachers 11 and students [3]. Online teaching or distance education is not entirely new, but 12 often supported by professional information technology (IT) staff in education 13 institutions [4]. Teaching from home, on the other hand, is totally new for most 14 instructors who have to deliver their lectures, tutorials, and even labs online. Many 15 teachers and students have noticed considerable degradation of their teaching and 16 learning experience.

Due to the lack of dedicated IT support staff, teaching from home encountered 18 technical challenges in addition to pedagogical ones. Many instructors were caught 19 off guard, even though most of them do have Internet access at home. However, their 20 work-from-home computers and Internet access are not intended for teaching activ- 21 ities, especially synchronous lecturing and online discussion (e.g., office hours). 22 Although Blackboard, WebEx, and Zoom all increased their network and data center 23 capacity and improved their software on short notice, teachers and students still 24 observed unacceptable audio/video quality degradation during prearranged sessions. 25 Upon close examination, many of the issues happened at their home and from it to 26 the Internet, as most home Internet access has been designed and optimized for 27

Department of Computer Science, University of Victoria, Victoria, BC, Canada e-mail: pan@uvic.ca

2

3

5

J. Pan (⊠)

Email, Web browsing, and video streaming-like applications, i.e., the massive data 28 stream is mainly going from the Internet to the home user. 29

Online teaching and learning, as its name implies, is a two-way, synchronous 30 and interactive communication process, where one or a few teaching staff interact 31 with a potentially large population of students possibly scattered around the world. 32 Online CLM platforms dealt with this challenge by deploying their cloud meeting 33 platforms all around the world in dedicated data centers, often interconnected 34 by private network links with high quality of service (QoS) guarantees, such as 35 sufficient link bandwidth, limited delay variation, and negligible communication 36 loss. Home Internet access, on the other hand, is likely arranged by individual 37 consumers, constrained by available service providers and plans in certain regions, 38 which usually advertise download data rates much higher than upload ones and can 39 easily become the bottleneck for two-way communications to the Internet. If the 40 lecturer's audio, video, or screen-sharing streams were delayed or lost, it will affect 41 all students regardless of their own locations or network provisioning. 42

Therefore, the uplink capacity and reliability become the bottleneck of "teaching 43" from home" and are the main focus of this book chapter. Based on the experience 44 since Spring 2020 when we switched to online teaching in the middle of the 45 semester, and the input from professional IT support staff, this book chapter first 46 presents the challenges brought by this new teaching and learning paradigm. Next, 47 it examines the possible technologies and alternatives in home networks and Internet 48 access, leveraging the decades-long advance of computer networking research and 49 education. Further, it proposes a few new approaches and solutions to improving 50 the capability and reliability of wireless fidelity (WiFi) home networks and digital 51 subscriber line (DSL) and cable modem (CM) Internet access, which are commonly 52 used by many instructors at home. The purpose of this book chapter is to create 53 the much needed discussion on these technical issues that have been impeding the 54 successful delivery of online teaching during the pandemic, and it can offer further 55 insights into the future online and distance education paradigm, where "lifetime 56 teaching and learning anywhere" is the ultimate goal, regardless of whether there is 57 another "stay at home" order due to pandemic or other reasons, as well as for home, 58 small- and medium-sized business (SMB) without dedicated IT infrastructure and 59 support staff.

The rest of the book chapter is organized as follows. Section 7.2 scans the 61 literature on related work, and Sect. 7.3 summarizes and compares the existing 62 networking technologies for teaching from home. Section 7.4 proposes feasible 63 approaches to addressing the WiFi interference problem and Internet access reliability problem and makes some recommendations. Further discussion is offered in 65 Sect. 7.5, and Sect. 7.6 concludes the book chapter with future work and directions. 66

67

7.2 Related Work

Both home network and Internet access have been well studied and developed in 68 academia and industry, and there is a rich body of the literature on distance education 69 (e.g., pedagogy) and IT technical support in not-for-profit institutions and for-profit 70 organizations [4]. Mature online lecturing, meeting, and conferencing (CLM) tools 71 are readily available at affordable cost, many of which offer free or extended free 72 services during the pandemic, and some have been integrated at least partially with 73 mainstream learning management systems (LMS) [3]. Thus we refer interested 74 readers to each branch of the related work for the status quo and the state-of-the-art. 75

However, study on "teaching from home" is quite rare and was considered 76 unrealistic pedagogically and technically. Here, "home" refers to the places not 77 where traditional classroom education happens, regardless at K-12, college, or 78 university levels [4]. There have been some attempts on "learning from home" 79 and online learning with various degrees of success and acceptance. Nevertheless, 80 classroom teaching and learning are still the mainstream in normal days, and many 81 hi-tech equipments such as computers, video/data projectors, smart boards, etc., 82 become more and more commonplace. Flipped classroom also happens, where 83 students conduct some, if not all, learning activities in their own time, probably 84 at home, but come to classroom for face-to-face interaction and discussion with 85 instructors and other classmates, supported by many newer LMS systems [5]. 86 Regardless, none of them have gone that far to totally "home," which was set 87 precedent by this pandemic worldwide. SMB such as YouTube broadcasters may 88 encounter similar problems.

With the "stay at home" orders in various forms, teachers and students have 90 to continue their teaching and learning missions entirely online, and for teachers, 91 most likely to instruct from their own home. This is a brand new adventure for 92 many instructors. There are lots of pedagogical challenges, but the focus of this 93 book chapter is on technical ones. Of course, pedagogy is more important, and 94 we try to achieve the same pedagogical goals as classroom teaching, with the 95 assistance of existing technologies, to the maximum possibility first [4–6]. A lot 96 of teachers, students, and some literature have pointed out the long preparation and 97 low efficiency of online teaching and learning, contributed by many factors beyond 98 the scope of this book chapter. Here, we differentiate teaching from home vs. the 99 usual teaching from classroom or office and learning from home and have identified 100 the bottleneck at the instructor's first hop to the Internet, i.e., home networks and 101 Internet access.

The majority of the existing home network and Internet access technologies is designed, engineered, and optimized to deliver massive data from the Internet to home users for Email, Web browsing, and video streaming-like applications. For example, DSL and CM both have more bandwidth allocated to downlink (from the Internet to home) than uplink (vice versa). Even the WiFi access points (AP) in our home and cellular base stations (BS) on the street are engineered to give more opportunities to downlink traffic. These asymmetric links work well until we have

the need for broadcasting from home, for teaching or other purposes. There are 110 symmetrically allocated links such as Ethernet, leased circuits, and fiber optics, but 111 they are mostly available in business and backbone settings nowadays, even though 112 the networking research communities and standardization bodies have recognized 113 the need for symmetric links, driven by the previous ups and downs of consumer 114 peer-to-peer (P2P) applications, where the uplink was also a bottleneck. However, 115 with synchronous teaching, meeting, and discussion from home, the bottleneck is 116 severer as the audio and video sources come from ordinary houses. Most CLM 117 platforms allow audio streams to "call in" through telephone systems or bridges, 118 which is very cumbersome and incurs additional cost for education entities.

In this book chapter, we are motivated to make the best out of the existing 120 technologies, to improve the capability and reliability of home network and Internet 121 access. It seems to be a short-term solution but can also shed light into the future of 122 online teaching and learning, for lifetime anywhere, and family Skype video calls.

119

124

129

7.3 **Network Technologies Involved**

In this section, we first examine the network technologies involved in supporting 125 teaching from home, by host computers, home networks, and Internet access, from the computer and communication network support viewpoint, as illustrated 127 in Fig. 7.1 with recommendations proposed in Sect. 7.4. 128

Host Computers 7.3.1

Most online CLM tools can run as a standalone application (normally requires 130 download and installation on Windows, Mac OS, and Linux desktop or laptop 131 computers), or an app (lightweight application on portable devices such as iOS 132 and Android tablet computers or smart phones), or even in a Web browser (without 133 additional download and installation and thus operating systems, OS, independent). 134

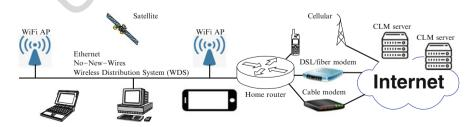


Fig. 7.1 Teaching from home: computer and communication network support

136

137

155

156

171

Besides user preferences, here we are concerned about their impact on the computer 135 and communication network support for online teaching.

Desktop, Laptop, or Tablet? 7.3.1.1

The choice of desktop, laptop, or tablet computers for online teaching is mainly 138 device availability and user preferences. Different educational institutions may have 139 different policies to bring institutional equipment home for work or teaching, and 140 some educators have to use their personal devices. Most desktop computers come 141 with Ethernet network interface controller (NIC), for wired network connectivity 142 most common in workplace. At home, Ethernet wall socket may not be available, so 143 alternate wires (see Sect. 7.3.2.2) or wireless (Sect. 7.3.2.3) interfaces and adapters 144 are needed. For laptop computers, most of them come with WiFi interfaces for 145 mobility, but WiFi coverage may vary at home and have high interference from 146 neighbors (see Sect. 7.3.2.3). Some old laptops may have Ethernet NIC embedded, 147 and for newer ones, external Ethernet or additional WiFi adapters via PCMCIA or 148 USB ports are also feasible. Tablet computers are very convenient for annotation 149 during online lecturing, and most of them only have embedded WiFi and some 150 may have cellular Internet capabilities (e.g., through 4G or the emerging 5G mobile 151 communication systems). For tablets and smartphones, external Ethernet interface 152 may be possible through dedicated adapters with micro-USB, Lightning, or USB-C connectors. The form factor further affects the sensitivity of internal antennas, as well as human body (hand and grip gestures) shadowing effect on WiFi signals.

Windows, Mac OS, or Linux?

Windows, Mac OS, and Linux, and their tablet and smartphone counterparts, such 157 as iOS and Android, all have the capability of being connected to the Internet 158 through the standard TCP/IP protocol stack. Again, the choice for teaching is mainly personal preferences but dependent on the device availability. From the viewpoint of 160 network support, all these mainstream operating systems come with some network 161 diagnosis tools, such as ping for end-host reachability and traceroute (or 162 tracert on Windows) to discover the routing path. More advanced tools (e.g., tcpdump to capture packets and observe protocol interactions) with better user 164 interface (wireshark) are also available with additional packages or installation, 165 e.g., Windows or Mac OS Network or Wireless Diagnostics. Popular 166 network performance testing websites, e.g., speedtest.net, further allow users 167 to check their achievable download and upload throughput and ping time to one of 168 the available test servers (often auto-selected by testing websites according to the user location and server availability and load) through any web browser, thus OS 170 independent and convenient. These tools are useful for teachers at home too.

Other Necessary Peripherals

Besides host computers running online CLM tools, instructors may choose to use 173 wireless camera (for multi-view), headset (microphone with in or on-ear buds), and 174 in-hand presenters to enrich their presentation. Many of these devices use either 175 Bluetooth, WiFi, or proprietary radio technologies, but often in the same license-free 176 channels as WiFi, which may cause some extra noise and interference. Also many of 177 these devices are powered by batteries and use power-saving techniques extensively 178 to reduce the need of frequent recharging, at the cost of additional delay for audio 179 and video, increasing the mouth-to-ear latency and variation (e.g., voice cutoff or 180 skipping at the beginning of a talk spurt). Whenever possible, wired connectivity 181 (e.g., by USB) of such peripherals to host computer is preferred, especially when 182 the host computer relies on WiFi for Internet access.

Home Networks 7.3.2

As the "last-meter" technology, home network is responsible to interconnect home computers and connect them to the Internet. 186

7.3.2.1 **Ethernet Structured Wiring**

Ethernet is the most preferred way of constructing local-area computer networks 188 (LAN) and universally adopted in workplace such as office and commercial 189 buildings. It also becomes common in newly built houses and apartment buildings. 190 Wherever Ethernet is available, it is highly recommended to host computers for 191 reliability and consistency. Even if the host computer does not have an Ethernet 192 interface, various Ethernet adapters are available for different desktop, laptop, and 193 tablet computers and smart phones. However, for most existing houses, Ethernet 194 wiring is not available, and it is very expensive and cumbersome to retrofit for 195 Ethernet structured wiring. Thus, the following options can be considered and are 196 in fact more widely used at home.

No-New-Wires Home Backbone

Most existing houses have telephone and television cables wired and sockets 199 installed in some if not all rooms on different floors. Regardless, almost all rooms 200 have power line and outlets for electricity. IP television (IPTV) at the beginning 201 of this century has witnessed the booming of the so-called no-new-wires (NNW) 202 technologies, to transport Ethernet frames over telephone, television, and electricity 203 wires, through an extra adapter connected to computers by wired or wireless 204 Ethernet or USB. Older adapters and technologies only allow networking over a 205

172

187

184

198

given type of wires, e.g., HPNA for telephone wires, MoCA for coaxial cables and 206 HPPA (HomePlug) for power lines, and the connectivity is limited, so is the capacity, 207 as each kind of these wires shares their capacity, sometimes even with neighbors. 208 The newer adapters following the G.hn standards can run over different wires, and 209 some even multiple (different kinds of) wires, greatly improving availability and 210 capacity. However, when compared with the switched Ethernet, MoCA is still 211 the second choice due to the high noise, interference, and collision in the house as 212 shown in Fig. 7.2.

7.3.2.3 Wireless Home Network

WiFi probably is the most common home network technology preferred by many 215 users, especially due to the support for portability and mobility. However, running in 216 2.4 GHz license-free industrial, scientific, and medical (ISM) and 5 GHz unlicensed 217 wireless channels also means WiFi has to compete with other WiFi and household 218 devices such as cordless phones, microwave ovens, and baby monitors. Particularly, 219 the high-power microwave ovens running in 2.4 GHz frequency bands can easily 220 kill any ongoing WiFi or Bluetooth sessions, as shown in Fig. 7.2 around ping 221 #30 for WiFi 2.4 GHz, despite various techniques to avoid so. For office buildings, 222 WiFi access points (AP) and channel allocation have been carefully surveyed and 223 arranged, so the interference between nearby APs is minimized. However, in a 224 home environment, WiFi AP is collocated with Internet service provider (ISP)'s 225 modem, depending on the location of point of entry to a house. A single WiFi AP 226 often cannot have an adequate coverage for the entire house, especially when the 227 AP is located at a corner of a house where the modem is located. Even worse, 228 users can easily find many WiFi APs around their house by a simple channel scan, 229 as shown in Fig. 7.4, some even stronger than their own (e.g., Cable and DSL- 230 2.4 GHz and 5 GHz). Certain coordination with neighbors is possible but not always 231 feasible. Compared with Ethernet, 1-hop WiFi has much higher delay (in 64-232 byte round-trip time by ping) and more variation as shown in Fig. 7.2, even for 233 5 GHz due to heavier propagation loss. We will focus on how to address this problem 234 in Sect. 7.4.1, which is one of the two main technical contributions of this book 235 chapter. 236

7.3.3 **Internet Access**

The "last-mile" ISPs are responsible to provide Internet connectivity to end users. Based on the communication infrastructure that ISPs use, common consumermarket Internet access technologies are summarized below and further compared 240 for the purpose of online teaching.

214

237

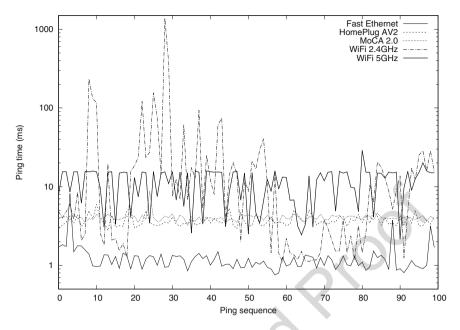


Fig. 7.2 Ping time from the host to home gateway through Ethernet vs. HPPA vs. MoCA vs. WiFi

242

254

255

Fiber, Cellular, or Satellite? 7.3.3.1

Fiber optics are the most common communication medium used by the Internet 243 backbone and commercial Internet access networks commonly found in business 244 organizations, education institutions, and government agencies, mainly due to its 245 high capacity and cost, often associated with the need to lay down the fiber optical 246 cable. Fiber to the node, curb, building, and home (FTTN/C/B/H, or FTTx) starts 247 to appear on the consumer market, especially in some countries with emerging 248 economy and highly concentrated population. However, it is still not readily and 249 widely available in many places around the world at consumer level, other than 250 some pilot projects such as Google Fiber. Cellular coverage is almost ubiquitous 251 in urban and suburban areas, but the high cost of data plans in many countries still 252 limits it to an emergency replacement or backup only for home Internet access. 253 Similar concerns are for satellite-based Internet access.

7.3.3.2 **Telephone Service Providers**

DSL through telephone service providers is one of the two most common home 256 Internet access technologies. Initially designed to carry voice traffic with limited 257 bandwidth and data rate, unshielded twisted pairs (UTP) are the most common wires 258 from telephone companies to customer premises in local loop. Dial-up modem was 259

266

274

the first widely adopted Internet access technology, followed by DSL where larger 260 bandwidth is freed over shorter distance through the same UTP wires with limited 261 capacity and susceptible to electromagnetic noise and interference. However, due 262 to the wide availability of dedicated telephone wires to most houses, DSL is still 263 very popular, although some telephone companies are now motivated to bring fiber 264 optics to consumers in selected markets. DSL is less likely affected by neighbors. 265

7.3.3.3 **Television Service Providers**

Coaxial cables due to its shield construction and thus much wider bandwidth and 267 better electromagnetic properties were initially used for cable TV broadcasting. 268 With the booming of the Internet, television service providers also upgraded their 269 infrastructure with bidirectional power amplifiers and hybrid fiber-cable (HFC) 270 networks to provide Internet services. Due to the large link bandwidth, cable modem 271 (CM) often can provide higher data rates than their DSL competitors. On the 272 other hand, neighbors do share the same drop cable, and thus the bandwidth and 273 achievable throughput can vary significantly.

As shown in Fig. 7.3, DSL has smaller delay and less variation than Cable 275 modem, as the latter is indeed affected by neighbors, and Fiber has the smallest 276 delay, while LTE the highest. Compared with Fig. 7.2, the "last-mile" delay around 277 10 ms is actually smaller and more stable than the "last-meter" in-home WiFi. 278

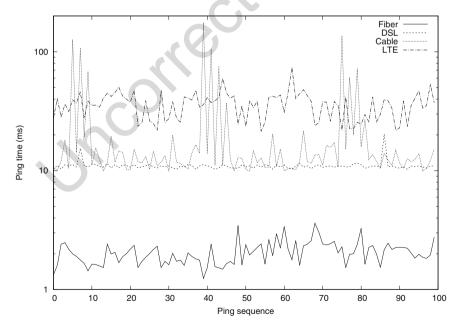


Fig. 7.3 Ping time from the home gateway to first ISP router by Fiber vs. DSL vs. Cable vs. LTE

7.4 **Improvement for Online Teaching**

Based on the summary and comparison of the existing technologies above, in this 280 section we focus on how to improve WiFi home networks and leverage both DSL 281 and CM ISPs for reliability. 282

7.4.1 WiFi Interference Avoidance

Many home Internet access issues are actually the problem caused by WiFi networks 284 at home. Service providers often advise their customers to troubleshoot their Internet 285 access problems with a wired Ethernet cable to their so-called modem, AP, or router. 286 A ping and traceroute can easily identify the additional delay caused by home 287 WiFi networks, due to the poor coverage and severe interference. The following 288 approaches can address these issues with the technologies already existing in most 289 homes.

7.4.1.1 A Better (Al)located WiFi AP

As analyzed above, WiFi home networks have two major issues: coverage and 292 interference. Most DSL or cable modems come with an IEEE 802.11a/b/g/n/ac WiFi 293 AP running in 2.4 GHz and 5 GHz, with 20, 40, or 80 MHz-wide channels. Normally 294 speaking, the higher the operation frequency, more and wider channels available, 295 and shorter the transmission range at the same transmission power due to more 296 signal attenuation (path loss), as shown in Fig. 7.4 with received power in dBm as a 297 quality (Q) indicator, so higher Q for 2.4 GHz channels (1 to 14) than 5 GHz ones 298 (36 to 165). Thus, the choice of operation frequency and communication channel 299 depends on the location of WiFi AP and host computer for online teaching, as well 300 as the nearby appliances (particularly microwave ovens) and neighbor APs. Many 301

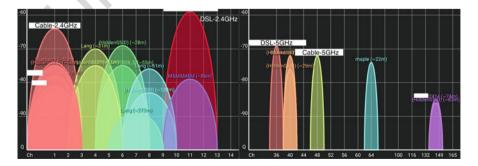


Fig. 7.4 Home WiFi signals in 2.4 GHz and 5 GHz channels

283

279

291

newer APs allow them to "automatically" select a channel based on observation, 302 and some third parties (e.g., WiFi Analyzer) offer tools to survey and visualize 303 wireless channels to help consumers choose a less congested channel with stronger 304 signals, e.g., the purposely spaced out 5 GHz channels in Fig. 7.4. Nevertheless, a 305 single WiFi AP, as the default setting for many users (channel 1, 11, 40 and 140), 306 still suffers the whole-house coverage and interference problems. 307

Wired Interconnected WiFi APs

For some houses, a single WiFi AP is not sufficient to cover the entire house 309 well, especially when the DSL or cable modem is at one corner of the house. To 310 improve the coverage, multiple WiFi APs at different locations can be deployed and 311 interconnected by Ethernet cables if available through the LAN ports of these APs, 312 which is very similar to the setting in workplace. If Ethernet is not available, NNW 313 in Sect. 7.3.2.2 can be used, as shown in Fig. 7.1. With multiple WiFi APs, certain 314 coordination is needed to designate one as the Internet gateway to the outside world 315 with DSL or cable modem, and other APs running in access point mode only, with 316 coordinated addressing and routing if multiple subnets exist. On the other hand, 317 these WiFi APs can run in different channels to minimize the interference among 318 themselves. Instructors can choose the best operation frequency and channel for 319 their host computer. This is often the best home network configuration. Unfortunately, Ethernet is not always available, and NNW can introduce delay variation 321 and security concerns. 322

Wireless Interconnected WiFi APs

On the other hand, when neither Ethernet nor NNW links are available, WiFi 324 APs can be interconnected without wires through wireless distribution system 325 (WDS) [7], which is equivalent to a wired home network backbone. Such approach 326 is often used in cellular systems to interconnect BSs in their wireless backhaul 327 network. Not all DSL or cable modems with integrated AP support WDS in 328 their stock firmware, but many off-the-shelf consumer WiFi APs, especially those 329 powered by OpenWRT and DD-WRT, can be easily configured to support WDS and 330 have more advanced and flexible configuration. Due to the wireless interconnection, 331 further attention on channel selection is needed to avoid the interference between the 332 home backbone and access networks. By associating to nearby APs, WDS offers a 333 smooth roaming experience, similar to a wired backbone.

308

323

7.4.2 WAN Reliability Augmentation

Both consumer-grade DSL and cable Internet access services suffer reliability issues, far below what fiber optics can offer in commercial workplace. For instructors to lose connection to the Internet, even briefly or intermittently, is unacceptable 338 for a potentially large group of students during lectures. In the following, we 339 examine and compare DSL- and CM-based Internet access and the possibility to 340 leverage both ISPs when feasible to improve reliability.

7.4.2.1 DSL vs. Cable Modem

As discussed in Sects. 7.3.3.2 and 7.3.3.3, DSL and cable both have their pros and 343 cons. DSL is not affected by neighbors but has limited bandwidth and is more 344 susceptible to noise and interference. CM has more bandwidth but has to share 345 the capacity with neighbors, especially for the uplink. For example, an advertised 346 25/5 Mbps (for downlink and uplink, respectively) DSL plan only achieves a 3 Mbps 347 uplink, but the ping time from the DSL modem to the first DSL ISP router is lower 348 and more stable due to the dedicated uplink. An advertised 50/5 Mbps CM plan can 349 achieve a 59 Mbps downlink during off-peak hours, but its ping time to the first CM 350 ISP router is a bit higher and highly variable due to the shared capacity, as shown in 351 Fig. 7.3. According to the most CLM platforms, a 500 kbps uplink is sufficient for 352 a standard-definition video stream, which is well accommodated by most DSL and 353 CM links, but delay and loss affect the live video streaming much more.

However, from the DSL and CM ISP networks to CLM data centers, depending 355 on how and where CLM providers deploy their services, the varying bandwidth 356 and delay can cause additional QoS fluctuation, as illustrated in Table 7.1 with 357 traceroute to a public enhanced DNS server. In terms of reliability, both 358 DSL and CM can vary by providers and regions, the cable plant, and supporting 359 infrastructures. Consumer-grade ISPs and plans also have routine maintenance and 360 unexpected outage without guaranteed backup and recovery as allowed by their 361 service agreement. Thus, relying on one DSL or CM service provider is often not 362 sufficient for high reliability. Paying higher cost for a business service plan is an 363 option, but in the following we explore other more flexible alternatives.

Table 7.1 Traceroute from the home gateway to 1.1.1.1: Cable vs. DSL ISP Hop Cable modem DSL (router IP, RTT) 1 XX.66.224.1, 10.153 ms 10.31.254.1, 6.553 ms 2 YY.59.161.241, 13.243 ms 3 YY.163.72.22, 11.705 ms AAA.11.12.198, 11.644 ms 4 YY.163.68.18, 13.340 ms BBB.41.104.52, 10.739 ms 5 ZZ.81.81.10, 13.713 ms 1.1.1.1, 10.973 ms

Bold indicates the destination (1.1.1.1) reached

1.1.1.1, 14.765 ms

6

335

341

342

354

t29 1

t29.2

t29.3

t29.4

t29.5

t29.6

t29.7

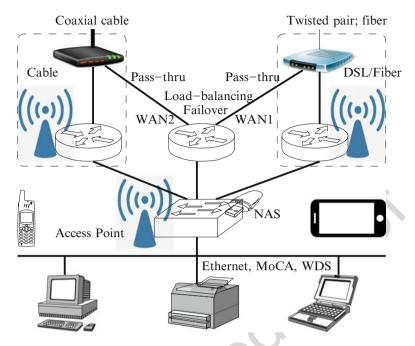


Fig. 7.5 Home network improvement for teaching from home

7.4.2.2 Primary vs. Backup

As shown in Fig. 7.5, we subscribed to two ISPs, one DSL and one CM, which 366 are often available in and competing for the same market. Note that some DSL and 367 CM ISPs wholesale from other major ISPs and then resale to consumers, but here we 368 know these two ISPs are actually independent in terms of their wiring infrastructures 369 and maintenance schedules, to improve reliability. Depending on the service quality and cost of these two ISPs, one can be designated as the primary upstream ISP 371 (e.g., the one offers a flat monthly fee or without data cap) and the other backup 372 (the one charges by the data amount transferred, including cellular or satellite ISPs). 373 To facilitate the automatic switch between the primary and backup upstream ISP, 374 the WiFi AP (or an interconnected group of them) with routing functionalities and 375 connected to both DSL and cable modems shall check the liveliness of the primary 376 ISP, e.g., by pinging a known IP address periodically, and then set the default route 377 to the backup ISP when the primary one fails. Depending on the user-defined policy, 378 the home gateway can keep checking the primary ISP periodically and switch back 379 when the primary one becomes available. In this case, there is only one active ISP at 380 any time by default routing. It improves the reliability, unless both fail at the same 381 time, without additional capacity.

Most modern Web-era applications, including Blackboard, WebEx, and Zoom, 383 can sustain the switch of ISPs, and thus the change of the publicly assigned IP 384

365

address, during an active audio and video session, as these applications keep their session states and recognize mobile users in the application layer (e.g., by HTTP acookies), instead of by IP addresses and TCP or UDP port numbers. When one connection fails, others are automatically created to continue the session, similar to multi-path TCP (MPTCP) [8]. This is also used by many smart phones to switch between WiFi and cellular connections automatically. For old, single-connection applications such as ssh, however, users have to reconnect manually.

392

7.4.2.3 Load Balancing

Beyond primary and backup ISPs, it is also possible to bond both DSL and CM 393 ISPs at the same time, through a technique known as load balancing, i.e., some 394 connections use one ISP and others use another, either equally or proportionally 395 to a predefined or self-learned weight, as shown in Fig. 7.5. The advantage is 396 obvious: user can utilize both links if paid already, and each can back up the other 397 for reliability. However, it requires more sophisticated configuration at the home 398 gateway, where two upstream default routes have to be maintained at the same 399 time, one for each group of flows. Open-source routers such as those powered 400 by OpenWRT and DD-WRT have user-contributed scripts to automatically create 401 virtual LAN (VLAN) for different upstream ISPs, define rules to split traffic, check 402 network connectivity periodically, and fail over to the other link when necessary, 403 under the so-called Dual WAN capability [9]. Most full-blown Linux systems, e.g., 404 Ubuntu, have multi-homing capability, and some low-cost SMB routers, such as TP- 405 Link R470T+, offer multi-WAN capability with very simple and intuitive graphic 406 user interface (GUI)-based configuration. Table 7.2 lists the delay and throughput 407 to speedtest servers hosted by Cable and DSL ISP, through Cable and DSL 408 individually, and jointly as bonded. It shows the great advantage of bonding.

However, there are still some subtle issues with load balancing in terms of 410 the "bonding" granularity, i.e., whether the packets from the same session can be 411 distributed over different upstream ISPs. If so, a single application can fully benefit 412 from both ISPs, in terms of both reliability and capacity, but this capability depends 413 on specific applications and whether they or the transport-layer protocol they use can 414 deal with out-of-order packet arrivals through different paths. For most CLM tools, 415 even free but not open source, we cannot guarantee their behavior. Nevertheless, 416 they seem to be able to handle when video and audio streams are carried by different 417 ISPs, similar in concept but different in technology as the call-in feature in most 418

Table 7.2 Individual and bonded speed test: Cable vs. DSL ISP

Thru	To Cable hosted server	DSL (ping, down/upload)	t32.1
Cable	13 ms, 59.18/5.28 Mbps	13 ms, 57.43/5.32 Mbps	t32.2
DSL	11 ms, 24.55/2.84 Mbps	10 ms, 24.25/2.81 Mbps	t32.3
Bonded	11 ms, 80.99/8.15 Mbps	10 ms, 83.03/8.14 Mbps	t32.4

t35.1 t35.2 t35.3

CLM	Ethernet	WiFi	Cable (t: timer)	DSL (down/up)	t
App	0/0 sec	1/0 sec	t/0 sec	t/t sec	t
Web	40/0 sec	40/0 sec	3t/0 sec	2t/3t sec	t

Table 7.3 CLM interruption: host vs. Internet link down vs. up

commercial CLM tools. Table 7.3 compares the interruption due to host interface 419 and Internet access down and up events for App and Web-based CLM platforms. 420 With bonding, load balancing, and liveliness checking, CLM only suffers in the 421 order of the detection timer, which can be as low as 1 sec and much lower than the 422 down-to-up time of DSL (40 sec) and CM (few minutes). 423

7.4.3 Recommendations on Teaching from Home

Based on the above summary, comparison, and proposal, and the experience in 2020 425 and 2021, in this section, we make some recommendations on online teaching in 426 2021 and beyond. First, use a computer with Ethernet connection to home router 427 whenever possible, and choose an ISP with reasonable data rates, especially the 428 uplink one, but more importantly with less delay and variation and fewer packet 429 losses and service outages. When wired Ethernet is not available, consider NNW 430 or improved WiFi with wired or wireless interconnection if needed. When feasible 431 and affordable, consider to have two independent ISPs to guarantee the reliability 432 for teaching from home, especially when large-scale synchronous lecturing is 433 anticipated. If there are other active users at home at the same time, consider 434 allocating them to use a low-priority WiFi channel and ISP when possible to avoid 435 link congestion.

7.5 Further Discussion

Currently, most colleges and universities planned to have online teaching for 438 undergrad or large classes, and possibly in-person teaching for grad or small classes. 439 Teachers may or may not have to teach from home. However, CoViD-19 spikes may 440 return again later 2021 or early 2022 in north hemisphere when another flu season 441 starts, and instructors may have to teach from home again, if a vaccine or proven 442 medicine is not widely available or accepted. Looking beyond the pandemic and 443 Fall 2021, some further thoughts deserve more discussion: 444

Online or offline? Regardless another pandemic looming in the next few years, 445 the mixed online and offline teaching is likely to stay with us. Online teaching 446 can help us reach more population to further the education mission.

424

• Synchronous or asynchronous? This book chapter mainly addresses the challenges due to synchronous lecturing from home. Another option is asynchronous 449 lecturing where instructors record video lectures in advance. To compensate the 450 lack of interaction during lectures, additional Q&A sessions can be held, where 451 synchronous communication is needed. We believe that both synchronous and 452 asynchronous communications will be a part of our teaching regardless during or 453 after another pandemic or other events.

The future of teaching and learning. Unarguably, CoViD-19 has fundamentally 455 changed the way how education, as well as other sectors of the societies around 456 the world, conducts their business, once forever. It is unlikely we fully go back 457 to the traditional classroom teaching—it is not all necessary, nor sufficient. 458 However, there are still many other pedagogical challenges due to online teaching 459 and learning, e.g., how to conduct labs and evaluate students against expected 460 learning outcomes meaningfully and truthfully. 461

7.6 **Conclusions** 462

In this book chapter, based on our experience in 2020 and 2021 during the CoViD-19 463 pandemic and the input from professional IT support, we examined the challenges 464 brought by the sudden massive move to online teaching, particularly teaching 465 from home. By comparing existing technologies and alternatives, we proposed and 466 validated some approaches to improving the capability and reliability of home 467 networks and Internet access, specifically for synchronous lecturing from home 468 to a large student population. The purpose of this book chapter is to create some 469 much needed discussion on this topic, even after the first few waves of CoViD-19. 470 Insights obtained can also be applied to other scenarios such as SMB and "broadcast 471 yourself" from home or even family video calls. After addressing these technical 472 issues, we hope the community can be better equipped to focus on other more 473 challenging issues in pedagogy for enriched teaching and learning experience. 474

References 475 1. WHO, Coronavirus Disease (CoViD-19) Pandemic, http://who.int/covid-19 476 2. UNESCO, CoViD-19 Response: Education, http://en.unesco.org/covid19 477 3. Wiki, http://en.wikipedia.org/wiki/Comparison_of_web_conferencing_software 478 4. M. Simonson et al., Teaching and Learning at a Distance, 7th edn. (IAP, Charlotte, 2019) 479 5. C. Reidsema et al. (ed.), *The Flipped Classroom* (Springer, Berlin, 2017) 480 6. J. Boettcher et al., The Online Teaching Survival Guide, 2nd ed. (Wiley, San Francisco, 2016) 481 7. Wiki, WDS, http://en.wikipedia.org/wiki/Wireless_distribution_system 482 8. IC Team, Multi-path TCP, http://www.multipath-tcp.org/ 483 9. dd-wrt, Dual WAN, http://wiki.dd-wrt.com/wiki/index.php/Category:Dual_WAN